Age- and Sex-Dependent Distribution of Persistent Organochlorine Pollutants in Urban Foxes

Ramiro Dip,¹ Daniel Hegglin,² Peter Deplazes,² Oscar Dafflon,³ Herbert Koch,³ and Hanspeter Naegeli¹

¹Institute of Pharmacology and Toxicology, University of Zürich-Tierspital, Zürich, Switzerland; ²Institute of Parasitology, University of Zürich, Zürich, Switzerland; ³Federal Veterinary Office, Bern, Switzerland

The colonization of urban and suburban habitats by red foxes (Vulpes vulpes) provides a novel sentinel species to monitor the spread of anthropogenic pollutants in densely populated human settlements. Here, red foxes were collected in the municipal territory of Zürich, Switzerland, and their perirenal adipose tissue was examined for persistent organochlorine residues. This pilot study revealed an unexpected pattern of contamination by polychlorinated biphenyls (PCBs), with significantly higher levels of the predominant congeners PCB-138, PCB-153, and PCB-180 in juvenile foxes relative to adult animals. Further data analysis demonstrated that the observed difference was attributable to an age-dependent reduction of PCB concentrations in females, whereas male foxes retained approximately the same PCB burden throughout their life span. A similar sex-related bias between population members has been observed, primarily in marine mammals. Interestingly, the reduction of organochlorine contents with progressive age is reminiscent of human studies, where an extensive maternal transfer of xenobiotics to the offspring has been shown to result in increased exposure levels of infants relative to adults. To our knowledge, this is the first example of an urban wildlife species that faithfully reflects the dynamic distribution of toxic contaminants in the corresponding human population. Suburban and urban foxes occupy habitats in close proximity to humans, depend on anthropogenic food supplies, are relatively long-lived and readily available for sampling, can be easily aged and sexed, have a limited home range, and, therefore, meet several important requirements to serve as a surrogate species for the assessment of toxic health hazards. Key words: DDT, dieldrin, PCB, pollutants, polychlorinated biphenyls, risk assessment, sentinel species. Environ Health Perspect 111:1608-1612 (2003). doi:10.1289/ehp.6226 available via http://dx.doi.org/ [Online 28 July 2003]

Species diversity and human health are constantly threatened by the production and release of toxic chemicals into the atmosphere, water, or soil. Polychlorinated biphenyls (PCBs) and chlorinated pesticides belong to a class of ubiquitous pollutants that are highly lipophilic and refractory to chemical degradation. Because of these physicochemical properties and their slow rate of enzymatic biotransformation in all organisms, such organochlorine pollutants tend to accumulate to toxic levels in both aquatic and terrestrial food chains (Ecobichon 1996; Hill 1999; Jorgenson 2001; Loizeau et al. 2001). Chronic exposure to persistent organochlorine chemicals has been associated with deleterious effects in fish and wildlife, leading to poor fertility, impaired immune functions, and population declines in the contaminated areas (Colborn et al. 1993; Fry and Toone 1981; Guillette et al. 1996; Tyler et al. 1998). Similarly, epidemiologic studies suggest that various diseases of the reproductive system in humans, ranging from breast, endometrial, or testicular cancer to a worldwide drop of sperm number and quality, may be linked to organochlorine pollutants (Golden et al. 1998; Hunter et al. 1997; Krieger et al. 1994). Furthermore, prenatal or perinatal exposure to persistent organochlorine chemicals has been implicated as a risk factor for low birth weight, thyroid and immunologic

defects, and the development of neurobehavioral deficits in pediatric cohorts (Kimbrough et al. 2001; Seegal 1994; Vreugdenhil et al. 2002; Winneke et al. 1998).

A potentially hazardous chemical becomes toxic only when it reaches an active site in the target species at sufficiently high concentrations to generate adverse reactions. Therefore, exposure levels in combination with toxicokinetic indices such as uptake, metabolism, and elimination are important parameters that determine the health risk resulting from a particular toxic substance. Before establishing reliable risk assessment studies, therefore, it is necessary to determine the biologically available level of toxic chemicals and their potential accumulation, that is, the efficiency by which such chemicals are transported from environmental matrices to relevant biologic receptors (Eaton and Klaassen 1996; Hutton 1982; MacKay 1991; Thibodeaux 1979). Typically, the bioavailability and bioaccumulation of environmental pollutants are assessed by measuring chemical residues in tissues and fluids of animals or humans. Many different species can be used to estimate the impact of toxic chemicals on aquatic habitats (Kendall et al. 1996; Wells 1999), but the choice of suitable terrestrial indicators is more problematic (Beeby 2001; van der Schalie et al. 1999). For example, wild mammalian species such as chamois, European hare, moose, red deer,

reindeer, roe deer, wild mink, and wolves have been proposed for biomonitoring studies (Doganoc and Gacnik 1995; Frøslie et al. 1986; Kottferová and Koréneková 1998; Poole et al. 1998; Santiago et al. 1998; Shore et al. 2001). Unfortunately, with few exceptions, these wildlife species are represented only in their natural habitats, including forests or other rural areas, and often occupy very large territories, such that they may not be helpful in identifying local sources of contamination that are directly relevant to the exposure level of people.

The lack of adequate terrestrial sentinel species has led previous researchers to evaluate the potential contribution of rodents, birds, soil or parasitic invertebrates, and even plants as indicator organisms for environmental monitoring studies (e.g., Beeby 2001; Cook et al. 1994; Hutton 1982; Labrot et al. 1999; Moss et al. 2001; Rodgers et al. 2001; Sures et al. 2002). A convenient alternative species that lives in close vicinity to humans is provided by the increasing colonization of suburban and urban habitats by the red fox (Vulpes vulpes). Indeed, red foxes have already been used to monitor anthropogenic pollutants in rural habitats (Ansorge et al. 1993; Brunn et al. 1991; Bukovjan 1997; Corsolini et al. 2000; Georgii et al. 1994). Being a highly opportunistic species that adapts to a multitude of different environmental conditions and food supplies (Nowak 1991), red foxes have progressively invaded the cities and suburbs of many European countries (Schöffel et al. 1991; Willingham et al. 1996), where these animals are exposed, at least in part, to the same pollutants and contaminants as the local human population. A similar development also

Address correspondence to H. Naegeli, Institute of Pharmacology and Toxicology, University of Zürich-Tierspital, Winterthurerstrasse 260, 8057 Zürich, Switzerland. Telephone: 41-1-635-87-63. Fax: 41-1-635-89-10. E-mail: naegelih@vetpharm.unizh.ch

We thank all collaborators involved in the Integrated Fox Project. We especially thank C. Stauffer of the Green Department of the City of Zürich for his generous collaboration and for providing access to data of the game sanctuary of Zürich. We also thank the game wardens H. Aerne, S. Dräyer, E. Nüesch, and B. Zweifel for collecting the foxes and C. Stieger, U. Müller, and M. Ulrich for assistance during necropsy at the Swiss Rabies Center, Bern.

The study was supported by the Swiss Federal Office of Veterinary Medicine.

The authors declare they have no conflict of interest. Received 22 January 2003; accepted 28 July 2003. took place in other parts of the wide distribution area of red foxes, including Canada and Japan (Gloor et al. 2001). During recent years, the fox population in Zürich, the largest city of Switzerland, increased to a density of 6.9-10.3 adult animals/km², with cubs being reared in public parks and in private gardens (Hofer et al. 2000). Contrary to the typically large territories encountered in rural habitats, the home range of these urban foxes is limited to small areas of $\leq 0.5 \text{ km}^2$ (Doncaster and Macdonald 1991; Harris 1977; Harris and Trewhella 1988), so the geographic area being monitored by the analysis of each animal is well defined. The recent finding that red foxes collected from separate sites in the city of Zürich contain distinctly different levels of toxic metals (Dip et al. 2001) confirmed that the composition of chemicals in their organs is representative of locally occurring pollutants or contaminants. For example, mean lead concentrations were nearly three times higher in the liver of juvenile foxes from the urban center than in the corresponding tissue of their rural counterparts. In this study, we analyzed the distribution of organochlorine pollutants in the fox population living in the city of Zürich and its suburbs as a first step to validate this possible sentinel species against the known human exposure and, hence, demonstrate its significance with respect to health hazards in people. Our findings indicate that the analysis of urban and suburban foxes may not only serve to estimate the magnitude of environmental pollution but may also help to identify persistent chemicals that pose a particular threat to sensitive human risk groups.

Materials and Methods

Foxes. Red foxes were collected between January 1999 and February 2000 in Zürich and its suburbs, which are inhabited by about a million people. This study area consists of an urban and suburban center of 60 km², surrounded by forests and farmland amounting to 30 km². Most foxes (~75%) were shot by local

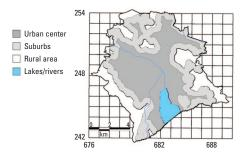


Figure 1. Study area. The varying distances between neighboring buildings were used to divide the municipality of Zürich into rural (distances > 100 m), suburban, and urban compartments (distances < 100 m). The suburban area constitutes a transition zone of 500 m between the rural and urban compartments. Geographic coordinates are shown on the grid.

game wardens; the remaining animals were killed during road or traffic accidents (no animals were killed for the purpose of this study). The exact coordinates of each collection site were recorded. The carcasses were wrapped in plastic bags and stored at -20° C until necropsy. Tissues were carefully examined for postmortem degradation and for the presence of shots or shot injuries, and, if present, such samples were eliminated from further analysis. The age of each animal was determined by counting annuli in the cementum of a canine tooth of the lower jaw (Harris 1978).

Sample analysis. Organochlorine concentrations were assessed in samples of homogenized kidney using a validated procedure that follows the method by Corsolini et al. (2000) with several modifications. Samples were extracted in the presence of a mixture of *n*-hexane and dichloromethane at a ratio of 4:1. The apolar phase was processed through two consecutive Florisil columns eluted with *n*-hexane/dichloromethane at ratios of 4:1 on the first column and 9:1 on the second column. Analyses were performed with an HRGC 5160 gas chromatograph (Carlo Erba, Milan, Italy) equipped with ⁶³Ni electron capture detector and a fused silica capillary column (60 m × 0.25 mm × 0.25 μm) (MSP-Friedli, Koeniz, Switzerland). The carrier gas was hydrogen at 2 mL/min with a splitting ratio of 15:1. The temperatures of the injector and detector were 260°C and 315°C, respectively. The oven was kept at 100°C, and then increased to 160°C at 10°C/min, then to 265°C at 3°C/min, and finally set at 295°C (with an increase of 20°C/min). Pure reference standards (Dr. Ehrenstorfer, Augsburg, Germany) were used for recovery determination and quantification. Each series of analysis included a blank, a standard calibration curve, and spiked specimens. Recovery of organochlorines with spiked samples ranged from 80% to 100%. In the case of dieldrin and endrin, recovery was reduced to about 40%. All results are given in milligrams per kilogram on a wet-weight basis and represent arithmetic means ± standard error of the mean (SE). The coefficient of variation on replicate probes was < 7%. The limit of detection in tissue samples was 0.005 mg/kg.

Statistics. PCB, dieldrin, and dichlorodiphenyltrichloroethane (DDT) concentrations between different areas, age groups and sexes were compared by the Mann-Whitney U test and the Kruskal-Wallis nonparametric analysis of variance (ANOVA) using the Graphpad Instat version 3.0a software (Graphpad, San Diego, CA, USA). The Kruskal-Wallis posttest for multiple comparisons according to Dunn was applied to determine p values, and differences were considered significant at p < 0.05.

Results

Composition of sample population. A sample of perirenal adipose tissue was obtained from a total of 192 red foxes collected between January 1999 and February 2000. Fifty-nine animals were from the urban center of Zürich; 122 animals were collected in the suburban area, and only 11 foxes were from the near rural surroundings (Figure 1). Upon age determination, these animals were divided into three groups: juvenile foxes \leq 12 months of age (n = 108), young foxes between 13 and 24 months of age (n = 36), and adult foxes > 2 years of age (n = 48). The study population consisted of 47% females and 53% males.

Organochlorine residues. A series of persistent organochlorine pollutants were determined by gas chromatography coupled to electron capture detection. The quantitatively most important residue fraction consisted of PCBs, a class of ubiquitous environmental pollutants comprising 209 possible congeners with different chlorine substitution patterns (Giesy and Kannan 1998). These individual congeners have different physicochemical properties that influence their bioavailability, metabolism, and half-life such that, in most biologic extracts, PCB-138, PCB-153, and PCB-180 constitute the dominating components (Cogliano 1998; Safe 1994). These major PCB congeners were detected in the adipose tissue of all 192 foxes, although at relatively low levels (Table 1). PCB-138 was present at concentrations ranging between 0.005 mg/kg (the limit of detection) and 0.150 mg/kg. The lowest PCB-153 and PCB-180 levels were around 0.010 mg/kg. The highest concentrations observed for PCB-153 and PCB-180 were 0.485 and 0.357 mg/kg,

Table 1. Results of organochlorine	analysis b	y geographic area.
------------------------------------	------------	--------------------

	Positive samples (%)			Maximum (mg/kg)			Mean ^a (mg/kg)		
	U	S	R	U	S	R	U	S	R
ΣPCB (138, 153, 180)	100	100	100	0.939	0.790	0.266	0.221	0.199	0.165
PCB-28	0	1.7	0	< 0.005	0.006	< 0.005	NA ^b	0.006	NA ^b
PCB-101	15.3	5.8	0	0.089	0.011	< 0.005	0.015	0.007	NA ^b
Dieldrin	72.9	70.5	54.5	0.112	0.154	0.113	0.016	0.023	0.018
DDT	35.6	34.4	18.2	0.063	4.361	0.010	0.021	0.019	0.009
Endosulfan	39.0	18.2	9.1	0.027	0.040	0.006	0.010	0.009	0.005
Hexachlorobenzene	50.8	45.5	27.3	0.015	0.127	0.060	0.006	0.007	0.006
Heptachlor epoxide	5.1	14.1	9.1	0.008	0.013	0.007	0.007	0.006	0.007

Abbreviations: NA, not applicable; R, rural area; S, suburban; U, urban.

^aMean values of positive samples; the results under the limit of detection were not included. ^bA mean value could not be calculated because all samples were below the limit of detection.

respectively. In contrast to these major congeners, 138, 153, and 181, which were detected in all animals, PCB-28 was found above the limit of detection of 0.005 mg/kg in only two foxes. All foxes resulted negative for PCB-52, but PCB-101 was found in 17 animals at concentrations of 0.005-0.011 mg/kg. Similarly, detectable concentrations of organochlorine insecticides were encountered only in a fraction of the animals. For example, 70% of tissue samples were positive for dieldrin with concentrations of up to 0.154 mg/kg. Similarly, 34% of the samples resulted positive for DDT with the highest concentration reaching 4.361 mg/kg. Only 24% of the animals contained trace levels of endosulfan, 46% were positive for hexachlorobenzene, and heptachlor epoxide could be detected in 11% of the adipose tissue samples (Table 1).

Comparison between foxes from different habitats. In a previous study with the same fox population (Dip et al. 2001), we found that animals from adjacent but different environmental compartments contained distinct levels of heavy metals. These previous results confirmed that urban foxes really occupy their city habitats and are not just occasional roamers from the surrounding rural areas. Here, we observed a gradient of PCB concentrations in adipose tissue (sum of PCB-138, PCB-153, and PCB-180) from the urban foxes to the animals living in the suburbs and rural surroundings (Table 1). In particular, PCB-138 was preferentially accumulated in foxes of the urban center (Figure 2A). The increased mean value for PCB-138 in urban foxes relative to the rural animals was significant upon analysis by the Mann-Whitney U test. An apparently similar but statistically not significant trend was observed for PCB-153. No regional difference was detected in the level of congener PCB-180, and the foxes of all three environmental compartments also contained, on average, nearly identical levels of dieldrin (Figure 2A), hexachlorobenzene, and heptachlor epoxide (data not shown). The apparent spatial differences for PCB-101, DDT, and endosulfan (with lower contaminant levels in the rural compartment; Table 1) were rejected upon statistical analysis. This comparison suggests that the degree of exposure to persistent organochlorine pollutants is not dramatically increased in the urban center of the city relative to its suburban or rural surroundings.

Age-dependent distribution of organochlorine residues. The entire fox population, including the small rural fraction of only 11 animals collected at the city border, was further dissected according to age (Table 2). We calculated an additive PCB concentration (sum of PCB-138, PCB-153, and PCB-180) of 0.235 ± 0.018 mg/kg (mean \pm SE) in juvenile foxes ≤ 12 months of age. Surprisingly, this total PCB concentration decreased to 0.146 ± 0.016 mg/kg in the adult animals > 24 months of age. Notably, the absolutely highest PCB load (sum of PCBs amounting to nearly 1 mg/kg) was detected in a juvenile fox, whereas the absolutely lowest sum of PCBs (0.019 mg/kg) was found in an adult fox. The same general trend of reduced PCB burden with increasing age was observed with all individual congeners tested (Figure 2B). In all of these cases, the overall difference between juvenile and adult animals appeared significant upon data analysis by both the Mann-Whitney U test and nonparametric ANOVA (see "Materials and Methods" for details). No such general decrease could be detected for organochlorine insecticides, because there was a very similar dieldrin concentration in all three age groups (Figure 2B). Also, the content of PCB-28, PCB-101, DDT, endosulfan, hexachlorobenzene, and heptachlor epoxide was not significantly different in the three age groups. Nevertheless, it is remarkable that the animals with the highest concentrations of PCB-28 (0.006 mg/kg), PCB-101 (0.089 mg/kg), dieldrin (0.154 mg/kg), DDT (4.361 mg/kg), endosulfan (0.027 mg/kg), and hexachlorobenzene (0.033 mg/kg) always belonged to the category of juvenile foxes.

Sex-dependent distribution of PCB residues. When the distribution of PCBs was further analyzed by separating the foxes according to their sex, we observed only slightly higher PCB levels in males than in females. However, a clear difference between the two sexes was evidenced after plotting the concentration in each group of animals as a function

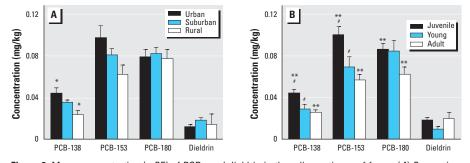


Figure 2. Mean concentration (\pm SE) of PCBs and dieldrin in the adipose tissue of foxes. (*A*) Comparison between different environmental compartments. (*B*) Comparison between different age groups. *p < 0.05 for differences between urban and rural foxes. **p < 0.05 for differences between juvenile and adult foxes. $\frac{#}{2}p < 0.05$ for differences between juvenile and young foxes.

	Positive samples (%)			Maximum (mg/kg)			Mean ^a (mg/kg)		
	J	Y	Α	J	Y	Α	J	Y	A
ΣPCB (138, 153, 180)	100	100	100	0.939	0.605	0.347	0.235	0.186	0.146
PCB-28	0.9	2.8	0	0.089	0.005	< 0.005	0.006	0.005	NA ^b
PCB-101	12.0	0	4.2	0.089	< 0.005	0.006	0.013	NA ^b	0.006
Dieldrin	75.0	58.3	68.8	0.154	0.017	0.141	0.024	0.082	0.022
DDT	42.6	44.4	27.1	4.361	0.016	0.077	0.115	0.007	0.015
Endosulfan	32.4	8.3	16.7	0.027	0.010	0.026	0.010	0.007	0.012
Hexachlorobenzene	51.9	8.3	33.3	0.033	0.006	0.008	0.007	0.005	0.006
Heptachlor epoxide	10.2	58.3	14.6	0.013	0.082	0.008	0.007	0.017	0.007

Abbreviations: A, adult (> 2 years of age); J, juvenile (\leq 12 months of age); NA, not applicable; Y, young (between 13 and 24 months of age).

^aMean values of positive samples; the results under the limit of detection were not included. ^bA mean value could not be calculated because all samples were below the limit of detection.

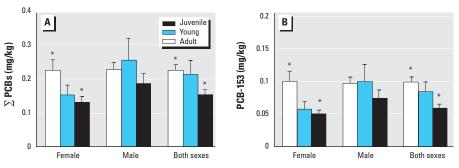


Figure 3. PCB concentrations (mean \pm SE) in the adipose tissue of foxes by sex. (A) Sum of the three major congeners (PCB-138, PCB-153, PCB-180). (B) PCB-153.

 $^{\ast}p < 0.05$ for differences between juvenile and adult foxes.

of age. In fact, a statistically significant (Mann-Whitney U test and ANOVA) reduction of PCB concentration was found in the adipose tissue of female foxes, where the sum of PCBs decreased from 0.225 ± 0.032 mg/kg (mean \pm SE) in juvenile animals to 0.129 \pm 0.018 in adults (Figure 3A). In contrast, the male foxes maintained approximately the same PCB level in the fatty tissue through all stages of life (Figure 3A). The age-dependent decrease of PCB burden in female animals was significant for all individual PCB congeners tested, but the difference between juvenile and adult animals was particularly strong with PCB-153 (Figure 3B). In contrast, the PCB-153 content of adult males was not significantly different from that of juvenile animals (Figure 3B). The overall higher PCB concentration in juvenile foxes relative to adults, in combination with the selective drop of PCB levels in females, indicates that these compounds are transported from mothers to offspring during pregnancy or lactation. This elimination mechanism is absent in male foxes.

Discussion

Red foxes living in urban areas were first reported in Great Britain, where the phenomenon has been observed in cities such as London since the 1930s (Teagle 1967). Since then, the urbanization of red foxes has become a trend in many cities across the globe, where rich anthropogenic food resources can sustain high fox population densities. A recent analysis of 402 urban foxes around Zürich revealed that more than half of the average stomach content of these foxes came from anthropogenic sources, that is, food scraps and garbage (Contesse et al. In press). This finding is particularly relevant when considering that diet can be the major route of exposure to organochlorines (Dougherty et al. 2000; Safe 1994). Thus, urban and suburban foxes not only live in the same environmental compartment as humans but also share, in part, their diet composed mainly of food grown in other areas. It therefore appears that foxes may serve as sentinels that integrate multiple exposure pathways for persistent toxic chemicals ranging from local environmental pollutants to food-borne contaminants.

The most unexpected finding of this study is that juvenile foxes ≤ 12 months of age display a higher burden of PCBs than adult foxes. PCBs have been largely used in industry, for example, as heat transfer fluids, lubricants, dielectric fluids for transformers, and flame retardants. However, most PCB applications have been restricted because of their environmental persistence and chronic toxicity, and because of these regulatory actions, the concentrations of PCBs in environmental and biologic matrices have been steadily declining (Dougherty et al. 2000). For several years, remobilization of existing pollutants and their constant circulation in the environment and food web has been considered to represent the major source of PCB contamination in Switzerland (Müller 1994). In agreement with the general reduction of PCB exposure, we found a considerably lower PCB content in our study, conducted with samples obtained in 1999-2000, than in similar reports from neighboring countries (Germany and Italy) based on foxes collected during 1983-1993 (Brunn et al. 1991; Corsolini et al. 1999, 2000; Georgii et al. 1994). No adverse health or reproductive responses are expected to occur from this low burden of organochlorine contamination, and in fact, the local fox population in Zürich has been growing steadily during the last years.

The age-related reduction of PCB levels found in the urban fox population contrasts with the only comparable previous report. In fact, the PCB content increased with age in the study by Corsolini et al. (1999), which analyzed mainly rural foxes, indicating that the inverted distribution in our fox population may be characteristic to urban and suburban areas. Similarly, in a wild population of wolves in northwestern Russia the PCB concentrations were five times higher in adults than in juveniles, with no significant variation between males and females (Shore et al. 2001). A possible explanation for the inverted trend of PCB levels in urban and suburban foxes is provided by the finding that only females were able to reduce their PCB content with progressing age, whereas the males maintained a constant PCB burden throughout their life span. A similar sex difference has been observed before mainly in cetaceans and pinnipeds (e.g., Beckmen et al. 1999; Bernt et al. 1999; Severinsen et al. 2000) and is generally ascribed to the transfer of xenobiotics from mothers to the next generation through pregnancy and lactation. Indeed, Corsolini et al. (1999) postulated that some organochlorine pollutants may be transferred from female foxes to the fetuses during pregnancy or to the cubs during lactation. Our present study shows, in this terrestrial sentinel species, that such a transfer of toxic chemicals from females to the next generation may result in substantially higher levels of the contaminant in young animals relative to adults. Interestingly, this observation recapitulates similar findings from human studies showing that the concentration of polychlorinated xenobiotics in the blood of breast-feeding mothers decreases during the first year after birth. This reduction of polychlorinated contaminants in the mothers was accompanied by a concurrent increase in the concentration of the same xenobiotic compounds in the newborns and, at the end of the first year, the infants' blood contained more polychlorinated pollutants than did that of the respective mothers (Abraham et al. 1996, 1998). Thus, an exceptional exposure to persistent organochlorine pollutants occurs in people during a critical stage of postnatal development, and a similar pattern is observed in urban and suburban foxes. This comparison suggests that the red fox or other urban wildlife species such as martens or badgers, sharing the same environment and in part the same diet with the human population, may be employed to monitor the bioavailability, accumulation, and distribution of persistent chemicals. Although such sentinel species data cannot be used as the sole factor in evaluating human health concerns, they provide additional monitoring strategies that should be particularly useful when studies on human volunteers are not practicable and the available information is therefore insufficient for a comprehensive risk assessment. For example, the analysis of urban and suburban fox populations may contribute to the early identification of newly released chemical hazards that rapidly accumulate in children or other sensitive risk groups.

REFERENCES

- Abraham K, Knoll A, Ende M, Päpke O, Helge H. 1996. Intake, fecal excretion, and body burden of polychlorinated dibenzo-p-dioxins and dibenzofurans in breast-fed and formula-fed infants. Pediatr Res 40:671–679.
- Abraham K, Päpke O, Gross A, Kordonouri O, Wiegand S, Wahn U, et al. 1998. Time course of PCDD/PCDF/PCB concentrations in breast-feeding mothers and their infants. Chemosphere 37:1731–1741.
- Ansorge H, Graeser K, Fink H-G. 1993. Schwermetallrückstände beim Rotfuchs (*Vulpes vulpes*). Beitr Jagd Wildforsch 18:79–82.
- Beckmen KB, Ylitalo GM, Towell RG, Krahn MM, O'Hara TM, Blake JE. 1999. Factors affecting organochlorine contaminant concentrations in milk and blood of northern fur seal (*Callorhinus ursinus*) dams and pups from St. George Island, Alaska. Sci Total Environ 231:183–200.
- Beeby A. 2001. What do sentinels stand for? Environ Poll 112:285–298.
- Bernt KE, Hammill MO, Lebeuf M, Kovacs KM. 1999. Levels and patterns of PCBs and OC pesticides in harbour and grey seals from the St. Lawrence Estuary, Canada. Sci Total Environ 243-244:243–262.
- Brunn H, Georgii S, Bachour G, Elmadfa I. 1991. Free-living animals as an indicator of environmental contamination. Tierarztl Umsch 46:549–553.
- Bukovjan K. 1997. Concentration of selected foreign substances in the tissues of fox *Vulpes vulpes* L. Folia Venatoria 26/27:107–112.
- Cogliano VJ. 1998. Assessing the cancer risk from environmental PCBs. Environ Health Perspect 106:317–323.
- Colborn T, vom Saal FS, Soto AM. 1993. Developmental effects of endocrine-disrupting chemicals in wildlife and humans. Environ Health Perspect 101:378–384.
- Contesse P, Hegglin D, Gloor S, Bontadina F, Deplazes P. In press. Anthropogenic food resources allow increase in a Swiss urban fox (*Vulpes vulpes*) population. Mamm Biol.
- Cook CM, Sgardelis SP, Pantis JD, Lanaras T. 1994. Concentrations of Pb and Cu in *Taraxacum* spp. in relation to urban pollution. Bull Environ Contamin Toxicol 53:204–210.
- Corsolini S, Burrini L, Focardi S, Lovari S. 2000. How can we use the red fox as a bioindicator of organochlorines? Arch Environ Contam Toxicol 39:547–556.
- Corsolini S, Focardi S, Leonzio C, Lovari S, Monaci F, Romeo G. 1999. Heavy metals and chlorinated hydrocarbon concentrations in the red fox in relation to some biological parameters. Environ Monit Assess 54:87–100.
- Dip R, Stieger C, Deplazes P, Hegglin D, Müller U, Dafflon O, et al.

2001. Comparison of heavy metal concentrations in tissues of red foxes from adjacent urban, suburban and rural areas. Arch Environ Contam Toxicol 40:551–556.

Doganoc DZ, Gacnik KS. 1995. Lead and cadmium in meat and organs in Slovenia. Arch Environ Contam Toxicol 54:166–170. Doncaster CP. Macdonald DW. 1991. Ecology and ranging

- behaviour of red foxes in the city of Oxford. Hystrix 3:11–20. Dougherty CP, Holtz SH, Reinert JC, Panyacosit L, Axelrad DA,
- Woodruff TJ. 2000. Dietary exposures to food contaminants across the United States. Environ Res A 84:170–185.
- Eaton DL, Klaassen CD. 1996. Principles of toxicology. In: Casarett & Doull's Toxicology (Klaassen CD, ed). New York:McGraw-Hill, 13–33.
- Ecobichon DG. 1996. Toxic effects of pesticides. In: Casarett & Doull's Toxicology (Klaassen CD, ed). New York:McGraw-Hill, 643–689.
- Frøslie A, Haugen A, Holt G, Norheim G. 1986. Levels of cadmium in liver and kidneys from Norwegian cervides. Bull Environ Contam Toxicol 37:453–460.
- Fry DM, Toone CK. 1981. DDT-induced feminization of gull embryos. Science 213:922–924.
- Georgii S, Bachour G, Failing K, Eskens U, Elmadfa I, Brunn H. 1994. Polychlorinated biphenyl congeners in foxes in Germany from 1983 to 1991. Arch Environ Contam Toxicol 26:1–6.
- Giesy JP, Kannan K. 1998. Dioxin-like and non-dioxin-like toxic effects of polychlorinated biphenyls (PCBs): implications for risk assessment. Crit Rev Toxicol 28:511–569.
- Gloor S, Bontadina F, Hegglin D, Deplazes P, Breitenmoser U. 2001. The rise of urban fox populations in Switzerland. Mamm Biol 66:155–164.
- Golden RJ, Noller KL, Titus-Ernstoff L, Kaufman RH, Mittendorf R, Stillman R, et al. 1998. Environmental endocrine modulators and human health: an assessment of the biological evidence. Crit Rev Toxicol 28:109–227.
- Guillette LJ, Pickford DB, Crain DA, Rooney AA, Percival HF. 1996. Reduction in penis size and plasma testosterone concentrations in juvenile alligators living in a contaminated environment. Gen Comp Endocrinol 101:32–42.
- Harris S. 1977. Distribution, habitat utilization and age structure of a suburban fox (*Vulpes vulpes*) population. Mammal Rev 7:25–39.
- . 1978. Age determination in the red fox (*Vulpes vulpes*)—an evaluation of technique efficiency as applied to a sample of suburban foxes. J Zool 184:91–117.
- Harris S, Trewhella WJ. 1988. An analysis of some of the factors affecting dispersal in an urban fox (*Vulpes vulpes*) population. J Appl Ecol 25:409–422.
- Hill EF. 1999. Wildlife toxicology. In: General and Applied Toxicology (Ballantyne B, Marrs T, Syversen T, eds). New York:Grove's Dictionaries Inc., 1327–1363.
- Hofer S, Gloor S, Müller U, Mathis A, Hegglin D, Deplazes P.

2000. Urban cycle of *Echinococcus multilocularis* in the City of Zürich, Switzerland. Parasitology 120:135–142.

- Hunter DJ, Hankinson SE, Laden F, Colditz GA, Manson JE, Willett WC, et al. 1997. Plasma organochlorine levels and the risk of breast cancer. N Engl J Med 337:1253–1258.
- Hutton M. 1982. The role of wildlife species in the assessment of biological impact from chronic exposure to persistent chemicals. Ecotoxicol Environ Safety 6:471–478.
- Jorgenson JL. 2001. Aldrin and dieldrin: a review of research on their production, environmental deposition and fate, bioaccumulation, toxicology, and epidemiology in the United States. Environ Health Perspect 109(suppl 1):113–139.
- Kendall RJ, Bens CM, Cobb GP, Dickerson RL, Dixon KR, Klaine SJ, et al. 1996. Aquatic and terrestrial ecotoxicology. In: Casarett & Doull's Toxicology (Klaassen CD, ed). New York:McGraw-Hill, 883–905.
- Kimbrough RD, Doemland ML, Krouskas CA. 2001. Analysis of research studying the effects of polychlorinated biphenyls and related chemicals on neurobehavioural development in children. Vet Human Toxicol 43:220–228.
- Kottferová J, Koréneková B. 1998. Distribution of Cd and Pb in the tissues and organs of free-living animals in the territory of Slovakia. Bull Environ Contam Toxicol 60:171–176.
- Krieger N, Wolff MS, Hiatt RA, River M, Vogelman J, Orentreich N. 1994. Breast cancer and serum organochlorines: a prospective study among white, black and Asian women. J Natl Cancer Inst 86:589–599.
- Labrot F, Narbonne JF, Ville P, Saint Denis M, Ribera D. 1999. Acute toxicity, toxicokinetics, and tissue target of lead and uranium in the clam *Corbicula fluminea* and the worm *Eisenia fetida*: comparison with the fish *Brachydanio rerio*. Arch Environ Contam Toxicol 36:167–178.
- Loizeau V, Abarnou A, Gugier P, Jaouen-Madoulet A, Le Guellec A-M, Menesguen A. 2001. A model of PCB bioaccumulation in the sea bass food web from the Seine Estuary (eastern English Channel). Marine Poll Bull 43:7–12.
- MacKay D. 1991. Multimedia Environmental Models: The Fugacity Approach. Chelsea, UK:Lewis. Moss OR. Gross EA. James RA. Janszen DB. Ross PW. Roberts
- Moss UK, Gross EA, James KA, Janszen DB, Koss PW, Roberts KC, et al. 2001. Respiratory tract toxicity in rats exposed to Mexico City air. Res Rep Health Eff Inst 100:1–24.
- Müller J. 1994. Diffuse Sources of PCBs in Switzerland. BUWAL No. 229. Bern, Switzerland:Bundesamt für Umwelt, Wald und Landschaft.
- Nowak RM. 1991. Mammals of the World. Baltimore, MD:Johns Hopkins University Press.
- Poole KG, Elkin BT, Bethke RW. 1998. Organochlorine and heavy metal contamination in wild mink in western Northwest Territories, Canada. Arch Environ Contam Toxicol 34:406–413.
- Rodgers BE, Wickliffe JK, Phillips CJ, Chesser RK, Baker RJ. 2001. Experimental exposure of naive bank voles (*Clethrionomy*

glareolus) to the Chornobyl, Ukraine, environment: a test of radioresistance. Environ Toxicol Chem 20:1936–1941.

- Safe SH. 1994. Polychlorinated biphenyls (PCBs): environmental impact, biochemical and toxic responses, and implications for risk assessment. Crit Rev Toxicol 24:87–149.
- Santiago D, Motas-Guzman M, Reja A, Maria-Mojica P, Rodero B, Garcia-Fernández AJ. 1998. Lead and cadmium in red deer and wild boar from Sierra Morena Mountains (Andalusia. Spain). Bull Environ Contam Toxicol 61:730–737.
- Schöffel I, Schein E, Wittstadt U, Hentsche J. 1991. Zur Parasitenfauna des Rotfuchses in Berlin (West). Berl Munch Tierarztl Wochenschr 104:153–157.
- Seegal RF. 1994. The neurochemical effects of PCB exposure are age-dependent. Arch Toxicol Suppl 16:128–137.
- Severinsen T, Skaare JU, Lydersen C. 2000. Spatial distribution of persistent organochlorines in ringed seal (*Phoca hispida*) blubber. Marine Environ Res 49:291–302.
- Shore RF, Casulli A, Bologov V, Wienburg CL, Afsar A, Toyne P, et al. 2001. Organochlorine pesticides, polychlorinated biphenyl and heavy metal concentrations in wolves (*Canis lupus* L. 1758) from north-west Russia. Sci Total Environ 280:45–54.
- Sures B, Grube K, Taraschewski H. 2002. Experimental studies on the lead accumulation in the cestode *Hymenolepis diminuta* and its final host, *Rattus norvegicus*. Exotoxicology 11:365–368.
- Teagle WG. 1967. The fox in London suburbs. Lond Nat 46:44–68. Thibodeaux LJ. 1979. Chemodynamics: Environmental Movement of Chemicals in Air, Water, and Soil. New York:Wiley.
- Tyler CR, Jobling S, Sumpter JP. 1998. Endocrine disruption in wildlife: a critical review of the evidence. Crit Rev Toxicol 28:319–361.
- van der Schalie WH, Gardner HS, Bantle JA, De Rosa CT, Finch RA, Reif JS, et al. 1999. Animals as sentinels of human health hazards of environmental chemicals. Environ Health Perspect 107:309–315.
- Vreugdenhil HJ, Lanting CI, Mulder PG, Boersma ER, Weisglas-Kuperus N. 2002. Effects of prenatal PCB and dioxin background exposure on cognitive and motor abilities in Dutch children at school age. J Pediatr 140:48–56.
- Wells PG. 1999. Aquatic toxicology. In: General and Applied Toxicology (Ballantyne B, Marrs T, Syversen T, eds). New York:Grove's Dictionaries Inc., 1309–1325.
- Willingham AL, Ockens NW, Kapel CM, Monrad J. 1996. A helminthological survey of wild red foxes (*Vulpes vulpes*) from the metropolitan area of Copenhagen. J Helminthol 70:259–263.
- Winneke G, Bucholski A, Heinzow B, Kramer U, Schmidt E, Walkowiak J, et al. 1998. Developmental neurotoxicity of polychlorinated biphenyls (PCBs): cognitive and psychomotor functions in 7-month old children. Toxicol Lett 102–103:423–428.